

The creation of Relief Bed Wholesale has been a dream of mine for many years. I desired to use my 25 years as a manufacturer and innovator in the furniture and bedding industry to create a company that could in part act as a funding mechanism for the non-profit organization I started in 2015 called Relief Bed International. Relief Bed International is a 501c 3 Non-profit which supplies beds, pads and sleeping mats to disaster relief projects worldwide and in support of homeless shelters in the USA. To date Relief Bed® has distributed/donated more than 30,000 beds, pads and mats directly and in cooperation with its corporate partners. Most recently, Relief Bed International donated 1,000 beds to support humanitarian efforts in the Ukraine and also donated 500 beds to support recovery efforts from the devasting earthquakes in Turkey and Syria. For more information about Relief Bed International please visit www.reliefbed.org

Our goal with Relief Bed Wholesale is to initially dedicate 10% of our net revenue from each sale towards building beds to distribute through Relief Bed International. This way Relief Bed International will have a steady inflow to continue its work world-wide. We hope to include other charitable partners as we grow.

Our overall mission is to provide Relief to You through a rejuvenating nights rest and Relief to the World by providing those displaced by natural disaster or experiencing homelessness with a bed.

I hope you enjoy the collection of sleep and furniture products we have put together.

# Scott Smalling Founder



# TABLE OF CONTENTS

01	WHY RELIEF BED WHOLESALE
)2	GLOBAL RELIEF BED PROJECTS
)3	MATTRESSES
)4	ADJUSTABLE POWER BASES
)5	BED FRAMES
06	BEDROOM FURNITURE
07	PILLOWS
80	BED LINENS & ACCESSORIES
<b>1</b> 0	SEATING



#### WHY **RELIEF BED** WHOLESALE?

At Relief Bed Wholesale we have worked hard to curate a fantastic and exhaustive line of sleep and furniture products as well as keeping our prices as low as possible with some of our products comparable to others at almost twice the price. We achieve this by having very low overhead, reasonable margins, no expensive advertising budgets, no gimmicks (which cost money to support) and lastly a small, passionate and nimble team who are mission focused. As we embark on this journey we can assure you that we will continue to push the envelope on product offerings, unique and thoughtful marketing campaigns and we will be calling on the biggest untapped resource in the market.

#### Stay Tuned!



#### **GIVING BACK**

Relief Bed Wholesale is a business with a mission. Our plan is to donate 10% of the net revenue from every sale. Our main partner will initially be Relief Bed International, but we plan on expanding to other non-profit partners which will provide you a choice of where your donation will go.

The following pages share some of Relief Bed Internationals projects over the last 8 years.

During COVID Relief Bed International dedicated resources, created assembly areas and time to build face shields for care givers. Scott Smalling called on his children Hunter and Sharky along with his Father Jay to help build hundreds of face shields.

#### **GLOBAL** RELIEF BED **PROJECTS**



# ORPHANAGE PROJECT

Another partner made steel bunk beds to house the Relief Beds. These children had only slept on the ground prior. Remember your joy as a child on a bunk bed, now triple it.





# 2017 PUEBLA, MEXICO EARTHQUAKE

In collaboration with the organization Giving Children Hope - Relief Bed International donated hundreds of beds to help those displaced by the earthquake.

#### 4TH OF JULY **CELEBRATION 2017**

Relief Bed Team and volunteers built a mobile kitchen and served a holiday picnic in two locations to approximately 50 homeless friends in Tacoma, WA







## TACOMA, WA SHELTER

Relief Bed partnered with the City of Tacoma and donated 100 Relief Beds for their new Emergency Shelter facility.








Shortly after the beginning of the war in Ukraine we started reaching out to organizations to partner with, in country, to support those displaced by the war.

We are thrilled to have partnered with Convoy of Hope and World Vision with a donation of 1,000 beds. A special Thank You to all of those who supported this project!





# **MATTRESSES**

With a quality Mattress being the cornerstone of a good nights sleep, I made sure that it was the first product selection in this catalog. Through decades of mattress manufacturing and innovating I made sure to offer just enough mattresses to provide you a choice, but not so many that it will be confusing. All 6 of our mattresses come in a medium/medium firm support. I strongly believe this is the best level of support for most sleepers in order to achieve your best sleeping posture. Our 2 premium ALL FOAM, memory foam, mattresses provide a very stable and conforming comfort along with our value priced 6" ALL FOAM Mattress. Our 3 premium HYBRID, memory foam and latex, mattresses provide a little more resilience and movement on the mattress if this is your preference.

All premium mattresses come with a 10 year warranty.



COOLSYNC™ FOAM

\*

Cool and contouring feel

ACTIVAIR™ FOAM



Responsive and plush feel

AEROFLEX™ LATEX



Supportive, quick-response feel

OMNIPHASE ™ LAYER



Phase change material for continual temperature regulation

HYPERCHILL ™ COVER



Instant cooling effect

## 14" AEROFLEX™ HYBRID

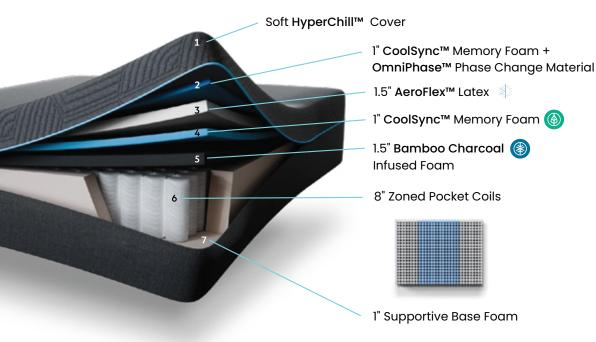
#### MATTRESS (1) ICE CLOUDT

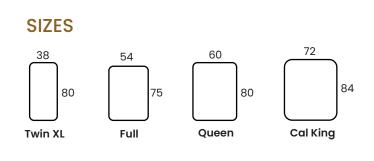


- Eco-friendly AeroFlex™ latex sleeps slightly firmer than memory foam and offers superior breathability for refreshing rest
- OmniPhase™ phase change technology on top layer of foam actively absorbs and dissipates heat
- Plush CoolSync™ foam gently contours to the body and balances sleep temperature with a cooling gel infusion
- Compressed, rolled, and boxed for easy transportation
- Assembled in USA

- Bamboo charcoal transition foam helps remove excess moisture and maintain a fresh sleep environment
- Supportive base foam provides a stable foundation while remaining flexible for use with an adjustable bed base
- Soft cover with HyperChill™ technology offers an instantly cooling effect that contributes to rejuvenating sleep
- Foam is CertiPUR-US® certified to meet the highest standards











## 14" COOLSYNC™ HYBRID

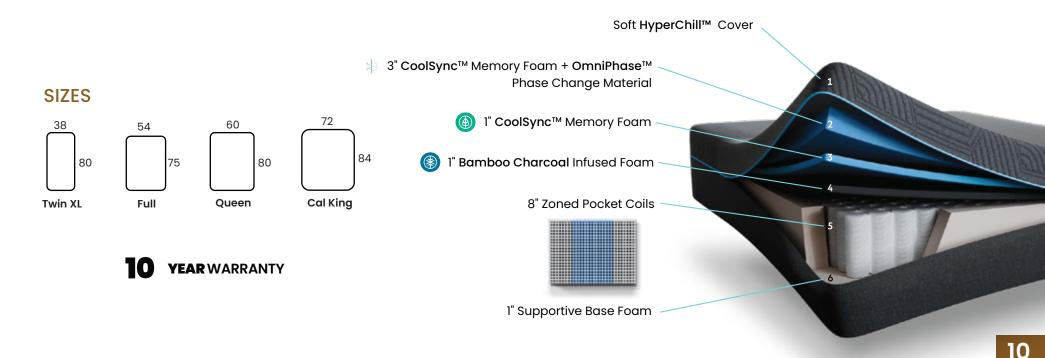
#### MATTRESS (\*) ICE CLOUD\*\*



- Plush CoolSync™ foam gently contours to the body and balances sleep temperature with a cooling gel infusion
- CoolSync™ foam is coated with OmniPhase™ phase change technology that actively absorbs and dissipates heat
- Bamboo charcoal transition foam helps remove excess moisture and maintain a fresh sleep environment
- Individually encased steel coils are zoned to offer specialized support to common pressure points

- · Supportive base foam provides a stable foundation while remaining flexible for use with an adjustable bed base
- Soft cover with HyperChill™ technology offers an instantly cooling effect that contributes to rejuvenating sleep
- Foam is CertiPUR-US® certified to meet the highest standards
- Compressed, rolled, and boxed for easy transportation
- Assembled in USA





## 13" ACTIVAIR™ HYBRID MATTRESS

#### MATTRESS (S) ICE CLOUDM

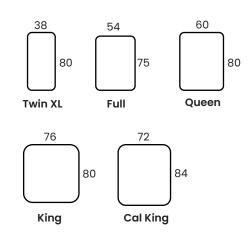
- Ultra-breathable ActivAir<sup>™</sup> foam offers the bounce-back feel of latex with the contouring pressure relief of memory foam
- ActivAir<sup>™</sup> foam is coated with OmniPhase<sup>™</sup> phase change technology that actively absorbs and dissipates heat
- Plush CoolSync<sup>™</sup> foam gently contours to the body and balances sleep temperature with a cooling gel infusion
- Bamboo charcoal transition foam helps remove excess moisture and maintain a fresh sleep environment

- Individually encased steel coils are zoned to offer specialized support to common pressure points
- Soft cover with HyperChill™ technology offers an instantly cooling effect that contributes to rejuvenating sleep
- Compressed, rolled, and boxed for easy transportation
- Foam is CertiPUR-US® certified to meet the highest standards
- Drop-ship ready
- Assembled in USA





# Soft HyperChill™ Cover 2.5" ActivAir™ Memory Foam 2 + OmniPhase™ Phase Change Material 1" CoolSync™ Memory Foam 1.2" Bamboo Charcoal Infused Foam 3 6.3" Zoned Pocket Coils 2" Supportive Base Foam







# 12" AEROFLEX™ HYBRID

MATTRESS ( POLARISM



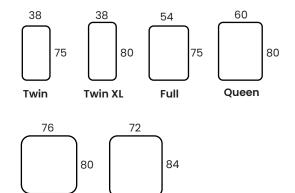
- Eco-friendly AeroFlex™ latex sleeps slightly firmer than memory foam and offers superior breathability for refreshing rest
- Plush CoolSync<sup>™</sup> foam gently contours to the body and balances sleep temperature with a cooling gel infusion
- Bamboo charcoal transition foam helps remove excess moisture and maintain a fresh sleep environment
- Foam is CertiPUR-US® certified to meet the highest standards
- · Drop-ship ready

- · Individually encased steel coils are zoned to offer specialized support to common pressure points
- Supportive base foam provides a stable foundation while remaining flexible for use with an adjustable bed base
- Soft cover with HyperChill™ technology offers an instantly cooling effect that contributes to rejuvenating sleep
- Compressed, rolled, and boxed for easy transportation
- Assembled in USA




#### **SIZES**

King



Cal King





# 12" ACTIVAIR™ HYBRID

#### MATTRESS ( POLARISM

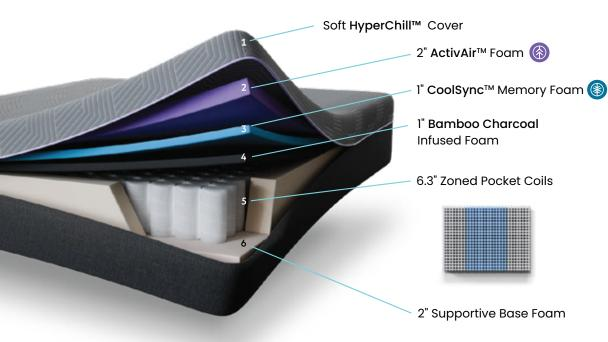


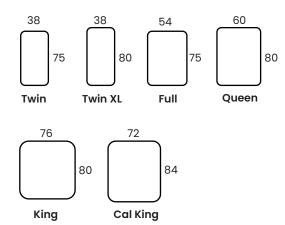
- Ultra-breathable ActivAir<sup>™</sup> foam offers the bounce-back feel of latex with the contouring pressure relief of memory foam
- Plush CoolSync™ foam gently contours to the body and balances sleep temperature with a cooling gel infusion design
- Bamboo charcoal transition foam helps remove excess moisture and maintain a fresh sleep environment
- Individually encased steel coils are zoned to offer specialized support to common pressure points
- · Drop-ship ready

- Supportive base foam provides a stable foundation while remaining flexible for use with an adjustable bed base
- Soft cover with HyperChill™ technology offers an instantly cooling effect that contributes to rejuvenating sleep
- · Compressed, rolled, and boxed for easy transportation
- Foam is CertiPUR-US® certified to meet the highest standards
- Assembled in USA













## 12" COOLSYNC™ HYBRID

#### MATTRESS (\*\*) POLARIS\*\*



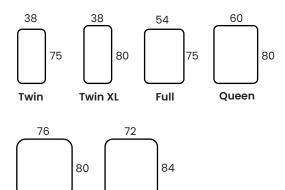
- Plush CoolSync™ foam gently contours to the body and balances sleep temperature with a cooling gel infusion design
- Bamboo charcoal transition foam helps remove excess moisture and maintain a fresh sleep environment
- Individually encased steel coils are zoned to offer specialized support to common pressure points
- Supportive base foam provides a stable foundation while remaining flexible for use with an adjustable bed base

- Soft cover with HyperChill™ technology offers an instantly cooling effect that contributes to rejuvenating sleep
- · Compressed, rolled, and boxed for easy transportation
- Foam is CertiPUR-US® certified to meet the highest standards
- Drop-ship ready
- Assembled in USA



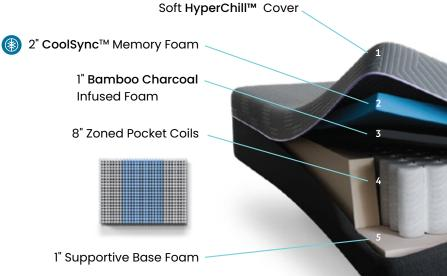
#### **SIZES**

King



Cal King

**YEAR** WARRANTY



## 10" COOLSYNC™ ALL-FOAM


#### MATTRESS (8) NEVE

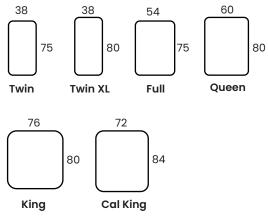


- Plush CoolSync™ foam gently contours to the body and balances sleep temperature with a cooling gel infusion design
- · Bamboo charcoal transition foam helps remove excess moisture and maintain a fresh sleep environment
- Supportive base foam provides a stable foundation while remaining flexible for use with an adjustable bed base

- · Soft-knit cover offers a comfortable sleep surface
- Foam is CertiPUR-US® certified to meet the highest standards
- · Compressed, rolled, and boxed for easy transportation
- Drop-ship ready
- Assembled in USA











## 12" ACTIVAIR™ ALL-FOAM

MATTRESS (S) NEVE

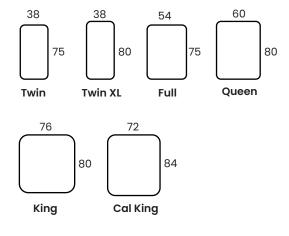


- Ultra-breathable ActivAir<sup>™</sup> foam offers the bounce-back feel of latex with the contouring pressure relief of memory foam
- Plush CoolSync™ foam gently contours to the body and balances sleep temperature with a cooling gel infusion design
- · Bamboo charcoal transition foam helps remove excess moisture and maintain a fresh sleep environment

- Supportive base foam provides a stable foundation while remaining flexible for use with an adjustable bed base
- Foam is CertiPUR-US® certified to meet the highest standards
- · Compressed, rolled, and boxed for easy transportation
- Drop-ship ready
- Assembled in USA



#### **SIZES**



Soft-Knit Cover 1" ActiveAir™ Memory Foam (3) 1.5" CoolSync™ Memory Foam 3" Bamboo Charcoal Infused Foam 6.5" Supportive Base Foam

**YEAR** WARRANTY



# ADJUSTABLE POWER BASES

Don't knock it until you try it. Having an adjustable power base under your mattress is a game changer. For decades the sole purpose of a standard foundation (boxspring) has had one purpose, to raise the mattress up a little higher off the ground to make getting in and out of bed easier. That's all it does. Choosing a Power Base for only a few hundred dollars more will transform your sleep experience. Power bases can help with a myriad of sleep related health issues like snoring, acid reflux, raising your legs for better circulation or for recovering from a leg or ankle injury and more. It also allows you to easily read, watch to and DINE IN without having to build a pyramid of pillows behind you. This is just the beginning. Over the years I have sold thousands of power bases through my different companies and I don't remember many people ever saying I wish I had bought the standard foundation. Its quite the opposite. Most of our bases come with a zero gravity position which is just, "other worldly."



# **BASIC SERIES**

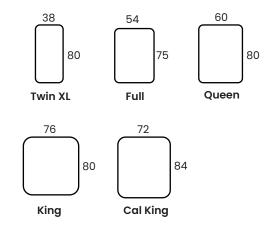
#### ADJUSTABLE POWER BASE

- Independent head incline: 0-58°
- 14-inch height from floor to top of base
- Set up in 15 minutes from start to finish
- 600-pound weight capacity on all sizes
- Zero clearance

- Wired Remote Control
- Folds in half for easy FedEx and UPS shipping
- Upolstered in two-tone black color







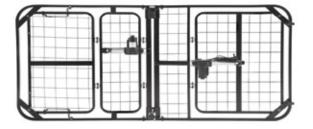


# 3 SERIES

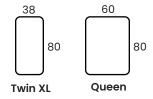
#### ADJUSTABLE POWER BASE

- Independent head incline: 0-58°
- Independent foot incline: 0-40°
- 14-inch height from floor to top of base; includes 12-inch legs; modular legs available in additional sizes
- Lightweight, durable metal frame with black finish

- Wired Remote Control
- Folds in half for easy FedEx and UPS shipping
- 650-pound weight capacity on both sizes
- Set up in 15 minutes from start to finish



#### **SIZES**



**5 YEAR** WARRANTY





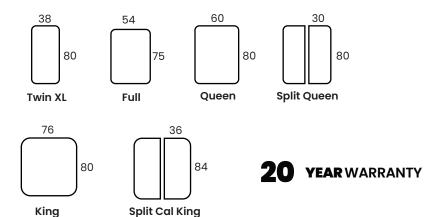


# 4 SERIES

#### SMART ADJUSTABLE BED BASE

- Independent head incline:
   0 60°, foot incline: 0 45°
- 15-inch height from floor to top of base; includes 3", 3", 6" legs; modular legs available in additional sizes
- Backlit, wireless remote control, batteries included
- Two preset positions: Zero Gravity and Flat
- One programmable position can be customized and saved
- True zero clearance; remove the legs to place directly on foundations, platform bases, slat beds, or ground (now includes slat stabilizer brackets)
- Set up in 15 minutes from start to finish

- Dual 5V 1.5A charging ports located on both sides of base
- Zoned neck and back massage with three intensities
- Bluetooth® with the highestrated and industry-leading App; Siri® Shortcut voice commands and automatic snore detection available
- Headboard brackets and other leg sizes available upon request
- Upholstered in linen-inspired fabric
- 850-pound weight capacity on all sizes
- All sizes foldable for easy storage; Twin XL and Split California King can be shipped by FedEx and UPS











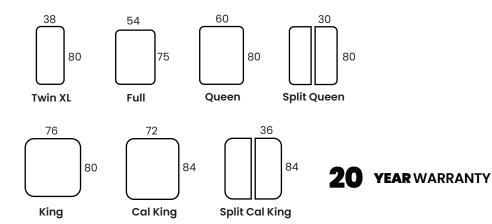
# **5** SERIES

#### SMART ADJUSTABLE BED BASE

- Independent head incline: 0

   60°, foot incline: 0 45°
- 15-inch height from floor to top of base; includes 3", 3", 6" legs; modular legs available in additional sizes
- LED Backlit, wireless remote control, batteries included
- Five preset positions: Zero Gravity,
   Anti-Snore, Lounge, TV, and Flat
- Five programmable positions can be customized and saved
- True zero clearance; remove the legs to place directly on foundations, platform bases, slat beds, or ground (now includes slat stabilizer brackets)
- Dual 5V 1.5A charging ports located on both sides of base

- 12 dual-zone massage options: 4 types, 3 intensities with 3 time settings
- Bluetooth® with the highest- rated and industry-leading App; Siri®
   Shortcut voice commands and automatic snore detection available
- Underbed LED nightlights
- Set up in 15 minutes from start to finish
- Headboard brackets and other leg sizes available upon request
- Upholstered with linen-inspired fabric in Stone color
- Child-lock safety feature
- All sizes foldable for easy storage;
   Twin, Twin XL, Split Queen, and
   Split California King can be
   shipped by FedEx and UPS
- 850-pound weight capacity on all sizes



# **BED FRAMES**

There are multiple styles of bed frames. Some are low to the ground with wheels or legs and their sole purpose is to hold/support a standard foundation (box spring). Other bed frames are called platform bases and they serve several purposes. They bring the mattress high enough off the floor so there is no need for a standard foundation. They have a fully supported surface to place your mattress. Most platform bases also create great usable space for storage.





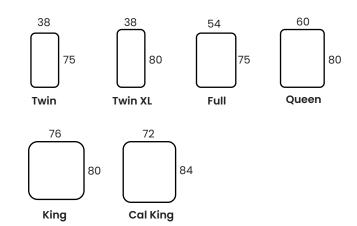
# CONTEMPORARY PLATFORM

#### BED FRAME

- Features a metal frame and brushed, matte blackfinish
- Sturdy steel legs and frame with 12 inches of underbed storage
- Fits most headboards and includes headboard slots

- Slat platform provides even mattress support; no box spring required
- Easy assembly with all hardware included











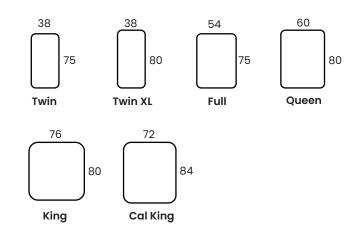
# HIGHRISE™ LT

#### BED FRAME

- Eliminates the need for a box spring
- 13 inches of clearance creates up to 45 cubic feet of storage space
- Now with easier assembly—new tightening system requires no additional tools or hardware

- Folded and boxed for easy storage and transport
- 500-pound weight capacity









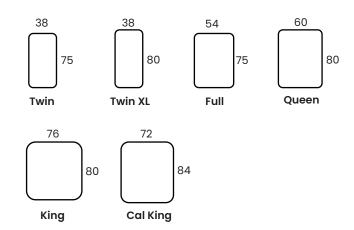
# HIGHRISE™ HD | 18"

#### BED FRAME

- Eliminates the need for a box spring
- 17 inches of under-bed clearance for additional storage space
- Folded and boxed for easy storage and transport
- No assembly required

- New locking mechanism features durable construction and easier assembly
- 500-pound weight capacity

#### **LIFETIME WARRANTY**



#### **ROLLER FRAME**



# ADJUSTABLE BED FRAME

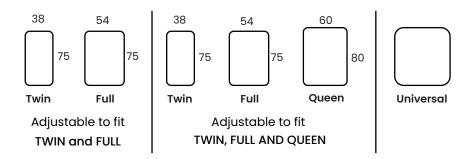
#### BED FRAME

- Features a metal frame and brushed, matte blackfinish
- Sturdy steel legs and frame with
  12 inches of underbed storage
- Fits most headboards and includes headboard slots

- Slat platform provides even mattress support; no box spring required
- Easy assembly with all hardware included



#### **SIZE**







# ADJUSTABLE CENTER SUPPORT SYSTEM

#### BED FRAME

- Easy assembly takes less than 10 minutes from box to bed frame
- Adjust the leg height from 6.5 to
  15.5 inches for customized fit
- 100% solid steel construction





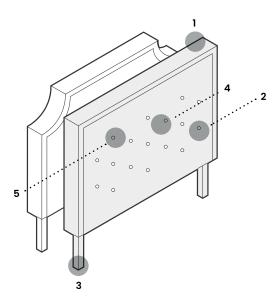


# **BEDROOM FURNITURE**

Bedroom Furniture can take multiple forms from simply a headboard to a complete set up which includes a headboard, footboard, side rails and drawers in some models. Most every style of bedroom furniture can accept an adjustable power base. Most power bases fit within the space between the headboard, side rails and foot boards. It sits directly on the floor and has legs that bring the mattress to a good height. Any support slats included with your bedroom furniture in this case can be stored or discarded. I hope you like our collection of upholstered and wood bedroom furniture.

# **UPHOLSTERED**

#### HEADBOARDS



#### **KEY FEATURES**

- **Finished Back** Includes a discrete compartment for storage
- **Adjustable Legs 2-inch** increments
- **Buttonless Tufting** Geometric shape for clean,

- **Ultra-Plush Padding** Added comfort
- **Easy Installation** Pre-drilled legs, modification plates, and wall mounts
- modern look

#### **COLORS**

OA = Oat



ST = Stone



- Select between rounded or square corners
- Legs adjust headboard height from 46 to 58 inches; mount directly to wall for any desired height

#### MODEL# 21000 (Square)

SIZE

QUEEN

KING

CAL KING

- Upholstered in 3 fabric options
- Pairs interchangeably with other upholstered bases

#### **YEAR** WARRANTY

#### MODEL# 21100 (Rounded)

SIZE

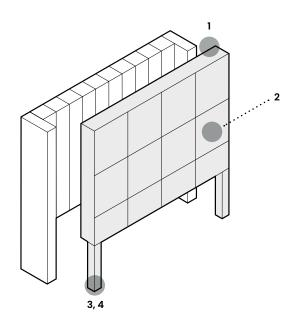
QUEEN

KING

CAL KING

# **DESIGNER**

#### HEADBOARDS



#### **KEY FEATURES**

**Finished Back** 

Includes a discrete compartment for storage

**Statement Piece** 

Headboards are three feet tall with added leg height

**Unique Plush Padding** 

Deep square tufting on the #21200 and vertical channels on the #21300

**Easy Installation** 

Pre-drilled legs, modification plates, and wall mounts

#### **COLORS**

OA = Oat



CH = Charcoal



ST = Stone



- Select either designer option for an instant style upgrade
- #21300 stands at 56.75 inches tall and is not adjustable, includes wings
- #21200 adjusts from **49.5** to 61.5 inches; mount directly to wall for any desired height

- Upholstered in 3 fabric options
- Pairs interchangeably with other upholstered bases

15 YEAR WARRANTY

#### MODEL# 21300

SIZE

QUEEN

KING

CAL KING

#### MODEL# 21200

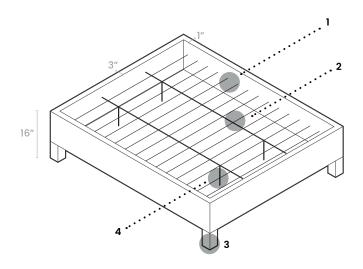
SIZE

QUEEN KING

CAL KING

# MODEL #31000

#### UPHOLSTERED BASE



#### **KEY FEATURES**

- **Slat Roll** 
  - 2.9-inch slat gap ensures compatibility with all industry mattress warranties
- **Corner Legs**

Sleek wood finish

Center Bar(s)

Create maximum support and comfort

**Additional Legs** 

Provided with center bar for additional stability

#### COLORS

OA = Oat



CH = Charcoal



ST = Stone

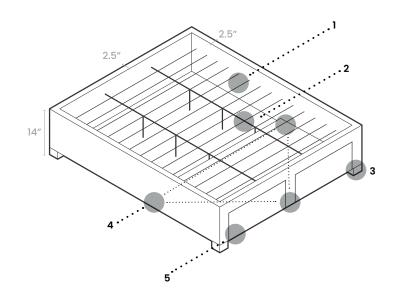


- This base is clean, elegant, and easy-perfect for customers who want a traditional platform bed
- Compatible with all adjustable bases and most competitors
- Pairs interchangeably with other headboards
- Upholstered in 3 fabric options



SIZE		
QUEEN		
KING		
CAL KING		

#### UPHOLSTERED BASE



#### **KEY FEATURES**

- **Slat Roll** 
  - 2.9-inch slat gap ensures compatibility with all industry mattress warranties
- **Corner Legs** 
  - Sleek wood finish
- 2 Drawers

Preassembled drawers attached to footboard for stylish underbed storage

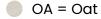
Center Bar(s)

Create maximum support and comfort

**Support Legs** 

Additional legs on drawer unit offer extra stability

#### COLORS





CH = Charcoal



ST = Stone



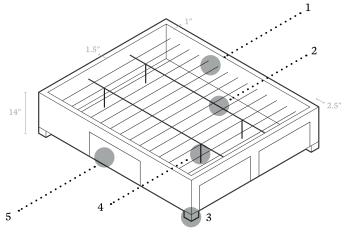
- Two large drawers maximize space to create stylish underbed storage that maneuvers easily on glides
- Upholstered in 3 fabric options
- Compatible with zero-clearance adjustable bases

- · Drawers come preassembled and attached to footboard for easy assembly
- Slats sit flush with top of base

**YEAR** WARRANTY

SIZE	
QUEEN	
KING	
CAL KING	

#### UPHOLSTERED BASE





#### **COLORS**







CH = Charcoal



ST = Stone



- Four large underbed drawers maneuver easily on wheels and provide subtle storage
- Upholstered in 3 fabric options

15 YEAR WARRANTY

• Compatible with zero-clearance adjustable bases

SIZE QUEEN KING CAL KING

4 Drawers with wheels

storage with caster wheels for

Quick assembly and easy

hassle-free access





#### PLATFORM BED

- Features wingback headboard with diamond tufting and plush padding
- Sturdy wood frame with linenlike fabric and metal center support
- Slat roll provides even mattress support; no box spring needed

- Easy assembly with all hardware included
- Conveniently ships in a single box
  - **2** YEAR WARRANTY

#### SIZE

TWIN	KING
TWIN XL	CAL KING
FULL	
QUEEN	

CO — COBALT	PE — PEARL	
CH — CHARCOAL	ST — STONE	





#### PLATFORM BED

- Features buttonless square tufting and plush padding on the headboard
- Easy assembly with all hardware included
- Sturdy wood frame with linenlike fabric and metal center support
- **2** YEAR WARRANTY
- Slat roll provides even mattress support; no box spring needed

#### SIZE

TWIN	KING
TWIN XL	CAL KING
FULL	
QUEEN	

CO — COBALT	PE — PEARL
CH — CHARCOAL	ST — STONE
FM <del>CA</del> MEL FAUX LEATHER	





PLATFORM BED WITH DRAWERS

- Features diamond tufting and plush padding on the headboard
- Sturdy wood frame covered with linen-like fabric
- Two easy-glide drawers allow for extra storage

- Slat roll provides even mattress support; no box spring needed
- Easy assembly with all hardware included

#### **2** YEAR WARRANTY

SIZE
FULL
QUEEN
KING
CAL KING

ST — STONE	PE — PEARL	
CH — CHARCOAL		

## **STOWE** BED

PLATFORM BED WITH DRAWERS

#### PLATFORM BED

With rounded, tapered legs inspired by mid-century modern design











DW = Driftwood

CS = Chestnut

Queen 65" x 48"

King 81" x 84"

**Full** 57" x 79"

Twin 42" x 79"

#### CRAFTSMANSHIP

Made of solid Mango wood

Inspired by mid-century modern design

Natural finish highlights the beautiful wood grain

Backed by the Salt Flat Guarantee

DIMENSIONS

Available in Chestnut

Due to natural material variations, each piece is unique

#### CARF

Dust with a soft, dry cloth

Wipe spills immediately to prevent staining

#### REASONS TO LOVE

Clean lines and a simple design create a timeless look

Solid wood construction is durable and strong

Elegant wood grain adds visual appeal









## **STOWE COLLECTION**

DRESSER, SMALL CHEST, NIGHTSTAND

#### DRESSER

A six-drawer chest with wood glides and tapered legs inspired by mid-century modern design.

Dresser 60" x 36" x 18"



#### SMALL CHEST

A three-drawer chest inspired by mid-century modern design with wood glides and tapered legs.

**Small Chest 36" x 36" x 18"** 



DESK (FOB ONLY):



#### NIGHTSTAND

A mid-century modern inspired nightstand with two draw storing.

Nightstand 28" x 30" x 15"



DW = Driftwood



CS = Chestnut



#### CRAFTSMANSHIP

Made of solid Mango wood

Inspired by mid-century modern design

Natural finish highlights the beautiful wood grain

Backed by the Salt Flat Guarantee



# DETAILS & DIMENSIONS

Available in Chestnut and Driftwood

Due to natural material variations, each piece is unique

#### CARE

Dust with a soft, dry cloth

Wipe spills immediately to prevent staining

Do not place dresser over air conditioning or heating vents

#### REASONS TO LOVE

Clean lines and a simple design create a timeless look

Solid wood construction is durable and strong

Elegant wood grain adds visual appeal







# **PILLOWS**

Choosing the correct pillow is another crucial part of your sleep experience. Rarely is there a pillow that is one size fits all. I am not even referring to personal preferences of firm, soft, fluffy etc. I am speaking more about the unique width of a persons shoulders comparing a small to tall person. The distance between your head and your sleeping side shoulder, (if you are a side sleeper) is very important to proper neck support. As with proper spinal alignment you get with a supportive mattress, it's best if your neck is properly aligned also. To achieve this you need a pillow that fits your sleeping style whether you're a side, back or stomach sleeper.









# CARBON COOL<sup>TM</sup> OMNIPHASE<sup>TM</sup>

#### PILLOW

- Infused with activated carbon and phase change material for constant temperature regulation that maintains the body's optimum sleep temperature
- Surface coated with OmniPhase™ phase change material, an advanced cooling technology that continuously absorbs and dissipates heat
- Ventilated for increased airflow and breathability
- Shoulder cutout shape ideal for side sleepers; non-mesh Tencel™
   Lyocell fabric cover

- Activated carbon infused in the foam creates pathways that move heat away from the head and neck
- Soft, supportive memory foam relieves pressure points
- Tencel<sup>™</sup> Lyocell mesh removable cover with superior moisturemanagement properties aids in optimal sleeping temperatures

Pillow	Shoulder Pillow
Queen	Queen
King	King







#### **Infusions**

Peppermint



Lavendar

# AROMATHERAPY ZONED DOUGHTM

#### PILLOW

- Dough™ formula, infused with aromatherapy oil, creates softer, more supportive memory foam
- Tencel<sup>™</sup> Lyocell mesh removable cover with superior moisturemanagement properties aids in optimal sleeping temperatures
- Included 3ml aromatherapy spray helps boost and maintain scent
- Shoulder cutout shape ideal for side sleepers

- Zoned Technology™ design cradles the head while supporting the neck
- Ventilated for increased airflow and breathability
- Peppermint is known to promote clarity of mind and healthy respiratory function
- Lavender is known to promote calming, relaxing, and rejuvenating sleep

#### **5 YEAR** WARRANTY

#### Pillow

Queen

King

#### **Shoulder Pillow**

Queen

King

#### **Aromatherapy Spray**



#### SIZE

3ml Spritzer (included)

60ml Spritzer

•







# **ZONED DOUGH**<sup>TM</sup> + BAMBOO CHARCOAL

#### PILLOW

- Infused with bamboo charcoal to help regulate humidity, temperature, and odors
- Zoned Technology<sup>™</sup> design cradles the head while supporting the neck
- Ventilated for increased airflow and breathability
- Dough™ formula creates a softer, more supportive memory foam

- Tencel™ Lyocell removable cover with superior moisturemanagement properties aids in optimal sleeping temperatures
- Shoulder cutout shape ideal for side sleepers



#### Mid Loft Pillow

Queen King

#### **Shoulder Pillow**

Queen King







# **ZONED**GEL DOUGH™

#### **PILLOW**

- Gel Dough™ formula creates a cooler, softer memory foam
- Ventilated for increased airflow and breathability
- Tencel™ Lyocell removable cover with superior moisturemanagement properties aids in optimal sleeping temperatures
- Zoned Technology™ design cradles the head while supporting the neck
- Shoulder cutout shape ideal for side sleepers



#### High Loft Pillow

Queen

King

#### Mid Loft Pillow

Queen

King

#### Low Loft Pillow

Queen

King

#### **Shoulder Pillow**

Queen

King





# **PILLOWS GEL MEMORY FOAM**

#### WITH REVERSIBLE COOLING COVER

- Reversible cover: cool on one side, neutral on the other
- Gel-infused memory foam offers temperature-regulating comfort and support
- Soft cover is removable and machine washable
- Cooling side dissipates body heat

#### **3 YEAR** WARRANTY

## SIZE STANDARD

QUEEN

KING





# PILLOWS GEL MEMORY FOAM

- Gel-infused memory foam offers temperature-regulating support and comfort
- Ventilated for improved airflow and breathable comfort
- Soft cover is removable and machine washable
- Memory foam provides superior pressure point relief

### **3 YEAR** WARRANTY

#### SIZE

STANDARD

QUEEN

KING





## **PILLOWS**

#### SHREDDED MEMORY FOAM

- Shredded memory foam is soft and moldable
- Consistent filling does not shift or clump
- Smooth polyester cover
- Piped edges and gusseted design add lasting style

#### YEAR WARRANTY

#### **ONE PACK**

SIZE

QUEEN

#### **TWO PACK**

SIZE

QUEEN



# TRIPLELAYER™ DOWN

#### PILLOW

- Luxuriously soft, supportive, and natural
- 90% down top and bottom layer
- 90% feather supportive inner core
- 100% natural unbleached, undyed cotton cover

- Ethically harvested down clusters and feathers
- Breathable percale weave cover
- **3** YEAR WARRANTY



#### SIZE

QUEEN

KING





## **ZONED TALALAY LATEX**

#### PILLOW

- 100% natural **Talalay latex** with no synthetic additives
- Zoned Technology<sup>™</sup> design cradles the head while supporting the neck
- 100% natural cotton removable cover offers a crisp, clean, and breathable pillow surface
- Ventilated for increased airflow and breathability

#### **5 YEAR** WARRANTY

#### High Loft Pillow

SIZE

Queen Plush

Queen Firm

King Plush

King Firm

#### Low Loft Pillow

SIZE

Queen Plush

Queen Firm

King Plush

King Firm





# **TRAVEL PILLOWS**

#### TRAVEL PILLOW

- All the benefits of your favorite Malouf™ pillow in a convenient travel size
- Available in a variety of materials and covers
- Smaller size great for easy packing

#### SIZE

#### A. Dough™

- B. Shredded Gel Dough™
- C. Zoned Dough™ + Lavender
- D. Gel Dough™ + Z™ Gel
- E. CarbonCool™ + OmniPhase™

#### TRAVEL NECK PILLOW

- All the benefits of your favorite Malouf™ pillow in a convenient travel size
- Available in a variety of materials and covers
- Wraps around the neck for total support

#### SIZE

#### G. Shredded Gel Dough™

#### H Zoned Dough™ + Lavender

I. Gel Dough™ + I™ Gel



# BED LINENS & ACCESSORIES

Your bed linens or sheets are also an important part of getting a rejuvenating nights rest. While this is more preference related than technical, it is important that you feel comfortable in the sheets you choose as this will translate to your brain as a good thing which will help you relax when you go to bed. Sheets have come a long way from the past where the main choice was cotton. Now there are COTTON, MICRO-FIBER, TENCEL™ and performance sheets from SHEEX®. As far as accessories we have also included a foam topper to help provide more comfort to a mattress, but shouldn't be used to try and revive an older unsupported mattress. We also have a down alternative topper which is similar to what many hotels use these days. Finally a new mattress is not complete without a good mattress protector to help preserve your investment from spills, pet accidents and dust mites.



# **DOUBLE-BRUSHED**MICROFIBER

#### SHEET SET

- 100% microfiber polyester
- Double-brushed for extra softness
- Deep pocket with elastic fits mattresses up to 14 inches deep

- Fabric is soft and easy to care for; dry on low heat
- Set includes a fitted sheet, flat sheet, and pillowcase(s)





## PREMIER TENCEL™ LYOCELL

#### SHEET SET

- 100% Tencel<sup>™</sup> Lyocell made in an eco-friendly and mattresses up to closed loop process
- Sateen weave and soft to care for; fabric create a lustrous and silky-smooth feel
- Temperature regulating fibers wick away extra moisture

- Deep pocket with elastic fits mattresses up to 18 inches deep
- Fabric is soft, strong, and easy to care for; dry on low heat
- Set includes a fitted sheet, flat sheet, and pillowcase(s)





# **600 THREAD COUNT** COTTON-BLEND

#### SHEET SET

- 600-thread-count with a blend of 52% cotton, 42% polyester, and 5% lyocell
- Sateen cross weave with the softness of cotton and the performance of polyester
- Deep pocket with elastic fits mattresses up to 14 inches deep


- Fabric is easy to care for and wrinkle resistant; dry on low heat
- Set includes a fitted sheet, flat sheet, and pillowcase(s)







SIZE	
TWIN	KING
TWIN XL	SPLIT KING
FULL	CAL KING
QUEEN	SPLIT CAL KING (WHITE)
SPLIT QUEEN (WHITE)	
COLORS	
SA — TAN	WH — WHITE
SL — GRAY	



## **ELEVATED PERFORMANCE**

SHEET SET

Our Ridiculously Soft® SHEEX fabrics breathe 10x better than traditional cotton sheets, allowing air to circulate freely around your body to maintain an ideal sleep temperature. Our technical fibers wick moisture away from your skin 2x-3x better than cotton and facilitate faster evaporation, making sure you don't wake up damp or sweaty.

In addition, SHEEX Elevated Performance sheets stretch and conform to your mattress, achieving an exceptional fit on mattresses of all sizes. Plus, these patented sheets are wrinkle resistant with a luxurious drape and sheen, requiring minimal care.

Wicking

We guarantee SHEEX will be the best sheets you'll ever own.



Ridiculously Soft



Temperature Controlling





Free



Corners



Adjustable Base

#### SIZE

TWIN / TWIN XL KING

FULL **CAL KING** 

QUEEN

















Navy

Graphite

Sage





# LINEN-WEAVE COTTON

#### SHEET SET

- Casual, linen-like look made from 100 percent cotton
- Open percale weave is light and airy for extra breathable feel
- Cotton fibers are soft, strong, and naturally hypoallergenic
- Cotton fibers are soft, strong, and naturally hypoallergenic

- Universal Fit™ elastic and extra-deep pockets provide secure fit for mattress depths 6 to 14 inches
- Sheet set includes pillowcase(s)

#### SIZE

TWIN	KING
TWIN XL	SPLIT KING
FULL	CAL KING
QUEEN	SPLIT CAL KING
SPLIT QUEEN	

#### PILLOWCASE SET

QUEEN (SET OF 2)
KING (SET OF 2)

#### **COLORS**

WH = White FG = Fog SA = Sand SG = Sage



# **2.5" GEL MEMORY** FOAM

#### MATTRESS TOPPER

- 2.5-inch thick gel-infused memory foam offers superior cooling
- Ventilated to increase airflow and regulate sleeping temperature
- Soft, supportive consistency quickly conforms to the body

• Removable rayon from bamboo cover

**3 YEAR** WARRANTY



#### MATTRESS TOPPER

SIZE	
TWIN	KING
TWIN XL	CAL KING
FULL	
QUEEN	

# **3" DOWN ALTERNATIVE** TOPPER

#### MATTRESS TOPPER

- Down-alternative filling adds a soft layer to any mattress without odors, allergens, or sharp quills associated with down and feathers
- 250-thread-count pure cotton percale cover offers a crisp, clean, and breathable surface

- Baffle-box construction keeps fill from clumping or shifting
- Thick elastic anchor bands secure topper at mattress corners





#### **MATTRESS TOPPER**

TWIN KING

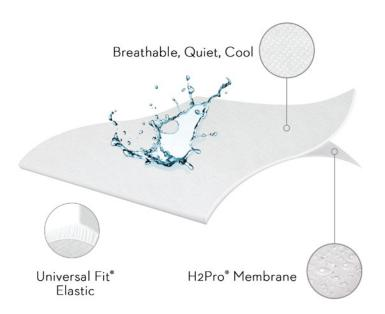
TWIN XL CAL KING

FULL

QUEEN







## FIVE 5 SIDED™ SMOOTH

#### MATTRESS PROTECTOR

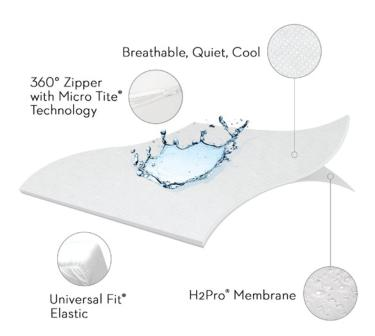
- Plush, hypoallergenic fabric sleeps comfortably without changing the feel of the mattress
- Quiet and breathable laboratorycertified H2Pro<sup>™</sup> membrane is liquid proof and dust mite proof
- Fitted sheet design features elastic that ensures a secure fit for mattress depths 6 to 22 inches
- Top and side mattress protection

15 YEAR WARRANTY

#### MATTRESS PROTECTOR

SIZE	
TWIN	KING
TWIN XL	SPLIT KING
FULL	CAL KING
QUEEN	SPLIT CAL KING (WHITE)
SPLIT QUEEN (WHITE)	





## ENCASE<sup>TM</sup> HD

#### MATTRESS PROTECTOR

- Laboratory-certified Micro Tite<sup>™</sup> 360° zipper closure blocks bed bugs; easily removable for laundering
- Quiet and breathable laboratorycertified H2Pro<sup>™</sup> membrane is liquid proof and dust mite proof
- Inner elastic along bottom guarantees a smooth, secure fit for mattress depths 6 to 22 inches
- Patented complete encasement mattress protection



#### **MATTRESS PROTECTOR**

SIZE	
TWIN	KING
TWIN XL	SPLIT KING
FULL	CAL KING
QUEEN	SPLIT CAL KING (WHITE)
SPLIT QUEEN (WHITE)	

# **SEATING**

We hope you like our collection of sofas, chairs and sofa beds. Our sofa beds come in 2 styles with 6 different colors to choose from. This style of sofa bed is much easier to convert from sitting to sleeping versus the traditional sofa bed style. We will be expanding our seating offerings in the coming months, so please check on our website for the most up to date selections.







#### ACCENT CHAIR

- Transitional style with squarearm design
- Finished in stain-resistant linen-like fabric
- Solid, durable rubberwood frame
- Plush seat and back cushions

- Easy assembly with all hardware included
- Conveniently ships in one box
- **YEAR** WARRANTY

CHARCOAL	CREAM	
NAVY		

	LENGTH	WIDTH	HEIGHT
CHAIR	29.5"	25.5"	32"





#### BARREL CHAIR

- Transitional style barrel chair
- Features diamond tufting on faux leather upholstery
- Solid wood frame and legs
- Compact size to fit into any space

- Arrives pre-assembled, aside from attaching legs
- Conveniently ships in one box

#### **YEAR** WARRANTY

FK — BLACK FAUX LEATHER	FG — GRAY FAUX LEATHER	
FC — CAMEL FAUX LEATHER		

	LENGTH	WIDTH	HEIGHT
BARREL CHAIR	28"	29"	31"





#### SOFA

- Contemporary style with buttonless tufting and square arm
- Finished in faux leather, fabric, or velvet upholstery
- Sturdy wood frame and legs
- Removable, plush cushions

- Easy assembly with all hardware included
- Conveniently ships in one box

#### **YEAR** WARRANTY

FK — FAUX BLACK LEATHER	LG — LIGHT GRAY	
CH — CHARCOAL	NV — NAVY	
VU — VELVET GREEN	VN — VELVET NAVY	
FM — CAMEL FAUX LEATHER		

	LENGTH	WIDTH	HEIGHT
SOFA	76"	33"	35.5"





#### SOFA

- Transitional style sofa with curved arm
- Finished in upholstered fabric or faux leather
- Sturdy wood frame and legs
- Removable cushions with thick memory foam and zippered covers

- Easy assembly with all hardware included
- Conveniently ships in single box



GR - GRAY	FK — BLACK FAUX LEATHER	
CH - CHARCOAL	FM — CAMEL FAUX LEATHER	

	LENGTH	WIDTH	HEIGHT
SOFA	73"	33"	35"



#### SOFA

- Traditional style with rolled arm
- Finished in linen-like fabric
- Sturdy wood frame and legs
- Removable, plush cushions

- Easy assembly with all hardware included
- Conveniently ships in two boxes





NV - NAVY	LG — LIGHT GRAY	
CH - CHARCOAL		

	LENGTH	WIDTH	HEIGHT
SOFA	87"	35"	37"





#### SOFA

- Features square-tufted cushions with a scooped arm
- Finished in faux leather or woven fabric
- Easy assembly with all hardware included

- Conveniently ships in a single box
- Removable memory foam cushions and zippered covers





FC - CAMEL FAUX LEATHER	GR - LIGHT GRAY	
CH -CHARCOAL	FK – BLACK FAUX LEATHER	
NV - NAVY		

	LENGTH	WIDTH	HEIGHT
SOFA	75.5"	33"	35.5"





#### SOFA BED

- Features buttonless tufting for modern styling
- Easily converts from seating to sleeping position in a few clicks
- Finished in faux velvet, faux leather, or linen-like polyester upholstery
- Sturdy wood frame and metal legs

- Easy assembly with all hardware included
- Conveniently ships in one box



FB - BROWN FAUX LEATHER	CH - CHARCOAL
FK - BLACK FAUX LEATHER	VU -VELVET NAVY
LG - LIGHT GRAY	VN - VELVET GREEN

	LENGTH	WIDTH	HEIGHT
SOFA BED	74"	34"	30"





#### SOFA BED

- Features box tufting for modern styling
- Easily converts from seating to sleeping position in a few clicks
- Finished in faux velvet, faux leather, or linen-like polyester upholstery
- Sturdy wood frame and metal legs

- Easy assembly with all hardware included
- Conveniently ships in one box
- **2** YEAR WARRANTY

FB – BROWN FAUX LEATHER	CH - CHARCOAL
FK – BLACK FAUX LEATHER	VU -VELVET NAVY
LG - LIGHT GRAY	VN - VELVET GREEN

	LENGTH	WIDTH	HEIGHT
SOFA BED	82"	36"	32"

# BV

RELIEF BED WHOLESALE

www.**reliefbed**wholesale.com

Design & Developed by: **EREXIXITS** info@brekkits.com | (469) 809 4354